
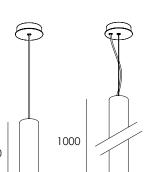
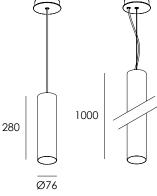
EXHAUSTED MR16 PENDANT

DEAL LIGHT









INTEGRAL SURFACE MOUNTED CEILING PLATE DRIVER





DESIGN FEATURES

- Minimalist design aesthetic
- Available in a wide range of finishes
- Two tone finish optional
- Adjustable suspension height
- Custom ceiling plate optional for
- clustered fittings Dimmable

INSTALLATION FEATURES

- Australian designed and made
- 1 year product warranty
- 5 year extended warranty optional
- Easy install ceiling plate

SPECIFICATIONS

MATERIAL

BRASS TUBE / ALUMINIUM TUBE

FINISH

ELECTROPLATE / PATINA / POWDERCOAT

LAMP

MR16 GU10 LED

OUTPUT

5.7W / 240V / 280lm

RAW LAMP FLUX

COLOUR TEMP

3000K / 4000K

OPTICS

SUSPENSION

2MTR / 4MTR ADJUSTABLE FLEX

REMOTELY LOCATED

DIMMING

PHASE DIM

240V LEADING + TRAILING EDGE

CUSTOM CEILING PLATES AVAILABLE FOR CLUSTERS

C	റ	N	FI	G	u	R	Δ1	О	R
·	V			J	U	11/	٠,		ı

NAME:

1 47 (/ V I L .	EXIT TO STEE WINTE	
SIZE:	□ 280 □ 1000	
MOUNTING:	□SUS 2M □SUS 4M	
FINISH EXT:	WHITE	
	BLACK	
	CHROME*	
	SATIN CHROME*	
	ANTIQUE BRONZE	
	POLISHED BRASS	
	LINISHED BRASS	
FINISH INT:	AS PER FINISH EXT	
	LINISHED BRASS	
	WHITE	
FLEX:	CLEAR FLEX	
COLOUR TEMP:	□3K □4K	_
CELLING PLATE:	MHT SAA MRIK SAA	MHT REC MRIK RI

EXHAUSTED MR16

*CHROME NOT AVAILABLE AS INTERIOR FINISH

EXAMPLE CODE

DIMMING:

EXHAUSTED MR16 / 280 / SUS 2M / CHROME / LINISHED BRASS / 3K / WHITE SM / PHASE

☐PHASE DIM

ROJECT:	TYPE NO.:	QTY: